The School District of Osceola County Monthly Financial Report 02/28/2021



The School District of Osceola County		Fund Types								
Governmental Balance Sheet	Account									
For the Fiscal Year through 02/28/2021	Number	General	Debt Service	Capital Projects	School Nutrition	Other Federal	CARES Act	Health Insurance	Casualty Loss	Total
		1XX	2XX	3XX	41X	42X	44X	711	712	
ASSETS										
Cash and Cash Equivalents	1110	90,869,106.93	1,133,789.46	137,251,603.50	8,277,848.95	0.00	0.00	13,564,775.88	72,589.11	251,169,713.83
Investments	1160	52,051,018.59	22,954,439.90	251,215,669.88	0.00	0.00	0.00	8,568.93	0.00	326,229,697.30
Taxes Receivable	1120	0.00	0.00	0.00	0.00	0.00	0.00	0.00	0.00	0.00
Accounts Receivable	1130	105.00	0.00	0.00	0.00	0.00	0.00	0.00	0.00	105.00
Interest Receivable	1170	0.00	0.00	0.00	0.00	0.00	0.00	0.00	0.00	0.00
Due from Reinsurer	1180	0.00	0.00	0.00	0.00	0.00	0.00	0.00	0.00	0.00
Deposits Receivable	1210	0.00	0.00	0.00	0.00	0.00	0.00	0.00	0.00	0.00
Due from Other Funds	1140	807,923.70	0.00	6,557.39	0.00	419,684.10	28,875.34	0.00	0.00	1,263,040.53
Due from Other Agencies	1220	247,386.65	0.00	3,749,349.16	0.00	4,079,949.40	2,638,577.60	0.00	0.00	10,715,262.81
Inventory	1150	2,768,040.72	0.00	0.00	1,550,526.06	0.00	0.00	0.00	0.00	4,318,566.78
Prepaid Items	1230	0.00	0.00	0.00	0.00	0.00	0.00	0.00	1,870,149.67	1,870,149.67
Capital Assets	1300	0.00	0.00	0.00	0.00	0.00	0.00	3,294,832.92	0.00	3,294,832.92
Total Assets		146,743,581.59	24,088,229.36	392,223,179.93	9,828,375.01	4,499,633.50	2,667,452.94	16,868,177.73	1,942,738.78	598,861,368.84
LIABILITIES AND FUND BALANCES										
LIABILITIES										
Salaries and Benefits Payable	2110	0.00	0.00	0.00	0.00	31,108.52	11.06	0.00	0.00	31,119.58
Payroll Deductions and Withholdings	2170	5,966,965.35	0.00	0.00	197,883.51	525,314.54	47,115.06	0.00	0.00	6,737,278.46
Accounts Payable	2120	646.00	0.00	0.00	0.00	0.00	0.00	0.00	0.00	646.00
Judgments Payable	2130	0.00	0.00	0.00	0.00	0.00	0.00	0.00	0.00	0.00
Construction Contracts Payable	2140	0.00	0.00	0.00	0.00	0.00	0.00	0.00	0.00	0.00
Construction Contracts Payable-Retained	2150	0.00	0.00	0.00	0.00	0.00	0.00	0.00	0.00	0.00
Matured Interest Payable	2190	0.00	0.00	0.00	0.00	0.00	0.00	0.00	0.00	0.00
Due to Fiscal Agent	2240	0.00	0.00	0.00	0.00	0.00	0.00	0.00	0.00	0.00
Sales Tax Payable	2260	5,214.49	0.00	0.00	0.00	0.00	0.00	0.00	0.00	5,214.49
Estimated Liability Self Insurance	2270	0.00	0.00	0.00	0.00	0.00	0.00	4,031,165.81	665,497.31	4,696,663.12
Accrued Interest Payable	2210	0.00	793.80	0.00	0.00	0.00	0.00	0.00	0.00	793.80
Deposits Payable	2220	0.00	0.00	0.00	0.00	0.00	0.00	0.00	0.00	0.00
Due to Other Agencies	2230	3,005,993.35	0.00	0.00	83,896.50	3,189,052.15	2,484,119.45	0.00	0.00	8,763,061.45
Due to Other Funds	2160	365,798.16	0.00	6,557.39	0.00	754,158.29	136,207.37	319.32	0.00	1,263,040.53
Deferred Revenue	2410	30,962.34	0.00	0.00	120,022.16	0.00	0.00	0.00	0.00	150,984.50
Total Liabilities		9,375,579.69	793.80	6,557.39	401,802.17	4,499,633.50	2,667,452.94	4,031,485.13	665,497.31	21,648,801.93
FUND BALANCES										
Total Fund Balances	2700	137,368,001.90	24,087,435.56	392,216,622.54	9,426,572.84	0.00	0.00	12,836,692.60	1,277,241.47	577,212,566.91
Total Liabilities and Fund Balances		146,743,581.59	24,088,229.36	392,223,179.93	9,828,375.01	4,499,633.50	2,667,452.94	16,868,177.73	1,942,738.78	598,861,368.84

	I	General Fund				
The School District of Osceola County						
Revenue & Expenditures - Budget And Actual	Account	Budgeted	Amounts	Actual	Percentage of	
For the Fiscal Year through 02/28/2021	Number	Original	Current	Amounts	Current Budget	
REVENUE		Ğ			J	
Federal Direct	3100	495,000.00	495,000.00	358,085.09	72.34%	
Federal Through State	3200	2,000,000.00	2.000.000.00	281,579.87	14.08%	
State Sources	3300	387,299,423.00	386,761,685.00	258,321,510.59	66.79%	
Local Sources	3400	158,780,813.64	159,286,384.58	139,227,555.88	87.41%	
Total Revenues		548,575,236.64	548,543,069.58	398,188,731.43	72.59%	
EXPENDITURES						
Current:						
Instruction	5000	393,169,941.85	392,745,858.27	226,346,489.17	57.63%	
Pupil Personnel Services	6100	28,013,934.82	28,013,934.82	16,928,328.48	60.43%	
Instructional Media Services	6200	5,035,972.64	5,035,972.64	2,959,706.83	58.77%	
Instruction and Curriculum Development Services	6300	15,759,280.09	15,759,280.09	9,500,988.50	60.29%	
Instructional Staff Training Services	6400	7,284,920.54	7,288,220.54	3,420,041.23	46.93%	
Instruction Related Technology	6500	4,879,849.19	4,879,849.19	2,311,572.52	47.37%	
Board	7100	1,297,603.93	1,302,753.93	1,062,239.99	81.54%	
General Administration	7200	1,891,261.14	1,891,261.14	1,279,915.14	67.68%	
School Administration	7300	25,931,455.08	25,931,455.08	16,932,311.21	65.30%	
Facilities Acquisition and Construction	7400	11,658,621.14	11,658,621.14	7,461,297.48	64.00%	
Fiscal Services	7500	2,420,539.81	2,497,539.81	1,814,008.57	72.63%	
Food Services	7600	5,835.22	272,835.22	136,022.10	49.86%	
Central Services	7700	8,462,321.44	8,503,009.36	5,846,146.33	68.75%	
Pupil Transportation Services	7800	24,974,345.90	25,003,282.48	13,428,357.82	53.71%	
Operation of Plant	7900	41,071,315.03	41,082,248.38	23,021,783.23	56.04%	
Maintenance of Plant	8100	10,931,475.00	10,948,446.73	6,878,682.58	62.83%	
Administrative Tech Services	8200	4,802,540.17	4,802,540.17	3,547,657.87	73.87%	
Community Services	9100	3,824,486.03	3,824,486.03	2,140,879.03	55.98%	
Debt Service	9200	0.00	0.00	0.00		
Total Expenditures		591,415,699.02	591,441,595.02	345,016,428.08	58.33%	
Excess (Deficiency) of Revenues Over (Under) Expenditures		(42,840,462.38)	(42,898,525.44)	53,172,303.35		
OTHER FINANCING SOURCES (USES)						
Long-term Debt Proceeds, Sales of Capital Assets, & Loss Recoveries		125,000.00	183,063.06	67,950.11		
Transfers In	3600	23,030,390.00	23,030,390.00	6,182,405.47		
Transfers Out	9700	0.00	0.00	0.00		
Total Other Financing Sources (Uses)		23,155,390.00	23,213,453.06	6,250,355.58		
Net Change in Fund Balances		(19,685,072.38)	(19,685,072.38)	59,422,658.93		
Fund Balances, Prior Year	2800	77,945,342.97	77,945,342.97	77,945,342.97		
Adjustment to Fund Balances	2891					
Fund Balances, Current Year	2700	58,260,270.59	58,260,270.59	137,368,001.90		

		Debt Service Fund			
The School District of Osceola County					
Revenue & Expenditures - Budget And Actual	Account	Budgeted	Amounts	Actual	Percentage of
For the Fiscal Year through 02/28/2021	Number	Original	Current	Amounts	Current Budget
REVENUE					
Federal Direct	3100	2,210,409.00	2,210,409.00	1,121,683.45	50.75%
Federal Through State	3200	0.00	0.00	0.00	
State Sources	3300	704,067.20	704,067.20	0.00	0.00%
Local Sources	3400	1,028,794.32	1,028,794.32	0.00	0.00%
Total Revenues		3,943,270.52	3,943,270.52	1,121,683.45	28.45%
EXPENDITURES					
Current:					
Instruction	5000	0.00	0.00	0.00	
Pupil Personnel Services	6100	0.00	0.00	0.00	
Instructional Media Services	6200	0.00	0.00	0.00	
Instruction and Curriculum Development Services	6300	0.00	0.00	0.00	
Instructional Staff Training Services	6400	0.00	0.00	0.00	
Instruction Related Technology	6500	0.00	0.00	0.00	
Board	7100	0.00	0.00	0.00	
General Administration	7200	0.00	0.00	0.00	
School Administration	7300	0.00	0.00	0.00	
Facilities Acquisition and Construction	7400	0.00	0.00	0.00	
Fiscal Services	7500	0.00	0.00	0.00	
Food Services	7600	0.00	0.00	0.00	
Central Services	7700	0.00	0.00	0.00	
Pupil Transportation Services	7800	0.00	0.00	0.00	
Operation of Plant	7900	0.00	0.00	0.00	
Maintenance of Plant	8100	0.00	0.00	0.00	
Administrative Tech Services	8200	0.00	0.00	0.00	
Community Services	9100	0.00	0.00	0.00	
Debt Service	9200	31,274,058.67	31,895,966.67	11,549,420.89	36.21%
Total Expenditures		31,274,058.67	31,895,966.67	11,549,420.89	36.21%
Excess (Deficiency) of Revenues Over (Under) Expenditures		(27,330,788.15)	(27,952,696.15)	(10,427,737.44)	
OTHER FINANCING SOURCES (USES)					
Long-term Debt Proceeds, Sales of Capital Assets, & Loss Recoveries	3700	0.00	0.00	0.00	
Payment to Escrow Agent	9276	0.00	0.00	0.00	
Transfers In	3600	29,628,122.40	30,250,030.40	9,916,384.85	
Transfers Out	9700	0.00	0.00	0.00	
Total Other Financing Sources (Uses)		29,628,122.40	30,250,030.40	9,916,384.85	
Net Change in Fund Balances		2,297,334.25	2,297,334.25	(511,352.59)	
Fund Balances, Prior Year	2800	24,598,788.15	24,598,788.15	24,598,788.15	
Adjustment to Fund Balances	2891				
Fund Balances, Current Year	2700	26,896,122.40	26,896,122.40	24,087,435.56	

		Capital Projects Fund					
The School District of Osceola County							
Revenue & Expenditures - Budget And Actual	Account	Budgeted	Amounts	Actual	Percentage of		
For the Fiscal Year through 02/28/2021	Number	Original	Current	Amounts	Current Budget		
REVENUE		_			_		
Federal Direct	3100	0.00	0.00	0.00			
Federal Through State	3200	0.00	0.00	0.00			
State Sources	3300	8,399,013.00	8,399,013.00	5,188,098.00	61.77%		
Local Sources	3400	142,940,454.00	166,465,710.00	108,441,222.78	65.14%		
Total Revenues		151,339,467.00	174,864,723.00	113,629,320.78	64.98%		
EXPENDITURES							
Current:							
Instruction	5000	0.00	0.00	0.00			
Pupil Personnel Services	6100	0.00	0.00	0.00			
Instructional Media Services	6200	0.00	0.00	0.00			
Instruction and Curriculum Development Services	6300	0.00	0.00	0.00			
Instructional Staff Training Services	6400	0.00	0.00	0.00			
Instruction Related Technology	6500	0.00	0.00	0.00			
Board	7100	0.00	0.00	0.00			
General Administration	7200	0.00	0.00	0.00			
School Administration	7300	0.00	0.00	0.00			
Facilities Acquisition and Construction	7400	224,280,143.19	215,692,799.03	41,352,523.86	19.17%		
Fiscal Services	7500	0.00	0.00	0.00			
Food Services	7600	0.00	0.00	0.00			
Central Services	7700	0.00	0.00	0.00			
Pupil Transportation Services	7800	0.00	0.00	0.00			
Operation of Plant	7900	0.00	0.00	0.00			
Maintenance of Plant	8100	0.00	0.00	0.00			
Administrative Tech Services	8200	0.00	0.00	0.00			
Community Services	9100	0.00	0.00	0.00			
Debt Service	9200	0.00	132,725.00	62,495.00	47.09%		
Total Expenditures		224,280,143.19	215,825,524.03	41,415,018.86	19.19%		
Excess (Deficiency) of Revenues Over (Under) Expenditures		(72,940,676.19)	(40,960,801.03)	72,214,301.92			
OTHER FINANCING SOURCES (USES)							
Long-term Debt Proceeds, Sales of Capital Assets, & Loss Recoveries	3700	0.00	75,150,000.00	75,150,000.00			
Transfers In	3600	0.00	0.00	0.00			
Transfers Out	9700	(52,658,512.40)	(53,280,420.40)	(16,098,790.32)			
Total Other Financing Sources (Uses)		(52,658,512.40)	21,869,579.60	59,051,209.68			
Net Change in Fund Balances		(125,599,188.59)	(19,091,221.43)	131,265,511.60			
Fund Balances, Prior Year	2800	260,951,110.94	260,951,110.94	260,951,110.94			
Adjustment to Fund Balances	2891						
Fund Balances, Current Year	2700	135,351,922.35	241,859,889.51	392,216,622.54			

		School Nutrition Services			
The School District of Osceola County					
Revenue & Expenditures - Budget And Actual	Account	Budgeted	Amounts	Actual	Percentage of
For the Fiscal Year through 02/28/2021	Number	Original	Current	Amounts	Current Budget
REVENUE					
Federal Direct	3100	0.00	0.00	0.00	
Federal Through State	3200	32,125,402.00	16,606,527.00	10,798,894.74	65.03%
State Sources	3300	450,000.00	450,000.00	219,386.00	48.75%
Local Sources	3400	1,599,341.00	650,700.15	385,719.06	59.28%
Total Revenues		34,174,743.00	17,707,227.15	11,403,999.80	64.40%
EXPENDITURES					
Current:					
Instruction	5000	0.00	0.00	0.00	
Pupil Personnel Services	6100	0.00	0.00	0.00	
Instructional Media Services	6200	0.00	0.00	0.00	
Instruction and Curriculum Development Services	6300	0.00	0.00	0.00	
Instructional Staff Training Services	6400	0.00	0.00	0.00	
Instruction Related Technology	6500	0.00	0.00	0.00	
Board	7100	0.00	0.00	0.00	
General Administration	7200	0.00	0.00	0.00	
School Administration	7300	0.00	0.00	0.00	
Facilities Acquisition and Construction	7400	0.00	0.00	0.00	
Fiscal Services	7500	0.00	0.00	0.00	
Food Services	7600	39,370,124.96	27,409,624.96	14,759,598.69	53.85%
Central Services	7700	0.00	0.00	0.00	
Pupil Transportation Services	7800	0.00	0.00	0.00	
Operation of Plant	7900	0.00	0.00	0.00	
Maintenance of Plant	8100	0.00	0.00	0.00	
Administrative Tech Services	8200	0.00	0.00	0.00	
Community Services	9100	0.00	0.00	0.00	
Debt Service	9200	0.00	0.00	0.00	
Total Expenditures		39,370,124.96	27,409,624.96	14,759,598.69	53.85%
Excess (Deficiency) of Revenues Over (Under) Expenditures		(5,195,381.96)	(9,702,397.81)	(3,355,598.89)	
OTHER FINANCING SOURCES (USES)					
Long-term Debt Proceeds, Sales of Capital Assets, & Loss Recoveries	3700	0.00	0.00	0.00	
Transfers In	3600	0.00	0.00	0.00	
Transfers Out	9700	0.00	0.00	0.00	
Total Other Financing Sources (Uses)		0.00	0.00	0.00	
Net Change in Fund Balances		(5,195,381.96)	(9,702,397.81)	(3,355,598.89)	
Fund Balances, Prior Year	2800	12,782,171.73	12,782,171.73	12,782,171.73	
Adjustment to Fund Balances	2891				
Fund Balances, Current Year	2700	7,586,789.77	3,079,773.92	9,426,572.84	

		Other Federal					
The School District of Osceola County							
Revenue & Expenditures - Budget And Actual	Account	Budgeted	Amounts	Actual	Percentage of		
For the Fiscal Year through 02/28/2021	Number	Original	Current	Amounts	Current Budget		
REVENUE		-					
Federal Direct	3100	4,335,201.49	4,441,327.23	2,085,815.57	46.96%		
Federal Through State	3200	55,389,353.92	61,042,067.43	25,137,397.72	41.18%		
State Sources	3300	0.00	0.00	0.00			
Local Sources	3400	0.00	0.00	15,317.72			
Total Revenues		59,724,555.41	65,483,394.66	27,238,531.01	41.60%		
EXPENDITURES							
Current:							
Instruction	5000	38,538,274.19	40,440,008.06	15,310,567.60	37.86%		
Pupil Personnel Services	6100	3,770,331.18	4,905,520.05	1,964,544.32	40.05%		
Instructional Media Services	6200	266,779.71	273,478.50	154,055.08	56.33%		
Instruction and Curriculum Development Services	6300	8,186,167.68	8,957,117.78	4,973,097.85	55.52%		
Instructional Staff Training Services	6400	5,372,653.84	6,910,809.66	2,795,939.95	40.46%		
Instruction Related Technology	6500	118,724.23	127,216.30	82,899.00	65.16%		
Board	7100	0.00	0.00	0.00			
General Administration	7200	1,201,825.05	1,419,162.95	289,120.24	20.37%		
School Administration	7300	7,592.17	16,402.57	5,027.56	30.65%		
Facilities Acquisition and Construction	7400	0.00	0.00	0.00			
Fiscal Services	7500	0.00	0.00	0.00			
Food Services	7600	5,382.52	5,382.52	0.00	0.00%		
Central Services	7700	648,895.22	683,344.73	235,620.51	34.48%		
Pupil Transportation Services	7800	85,737.08	223,182.89	4,792.38	2.15%		
Operation of Plant	7900	37,980.00	37,980.00	0.00	0.00%		
Maintenance of Plant	8100	52,900.37	51,734.29	28,105.30	54.33%		
Administrative Tech Services	8200	31,312.17	31,760.24	21,482.85	67.64%		
Community Services	9100	1,400,000.00	1,400,294.12	1,373,278.37	98.07%		
Debt Service	9200	0.00	0.00	0.00			
Total Expenditures		59,724,555.41	65,483,394.66	27,238,531.01	41.60%		
Excess (Deficiency) of Revenues Over (Under) Expenditures		0.00	0.00	0.00			
OTHER FINANCING SOURCES (USES)							
Long-term Debt Proceeds, Sales of Capital Assets, & Loss Recoveries	3700	0.00	0.00	0.00			
Transfers In	3600	0.00	0.00	0.00			
Transfers Out	9700	0.00	0.00	0.00			
Total Other Financing Sources (Uses)		0.00	0.00	0.00			
Net Change in Fund Balances		0.00	0.00	0.00			
Fund Balances, Prior Year	2800	0.00	0.00	0.00			
Adjustment to Fund Balances	2891						
Fund Balances, Current Year	2700	0.00	0.00	0.00			

		CARES Act					
The School District of Osceola County							
Revenue & Expenditures - Budget And Actual	Account	Budgeted	Amounts	Actual	Percentage of		
For the Fiscal Year through 02/28/2021	Number	Original	Current	Amounts	Current Budget		
REVENUE		-					
Federal Direct	3100	46,354.89	341,355.89	369,261.44	108.17%		
Federal Through State	3200	17,338,128.01	25,272,781.01	12,667,335.54	50.12%		
State Sources	3300	0.00	0.00	0.00			
Local Sources	3400	0.00	0.00	0.00			
Total Revenues		17,384,482.90	25,614,136.90	13,036,596.98	50.90%		
EXPENDITURES							
Current:							
Instruction	5000	16,495,164.19	16,157,414.87	6,893,785.67	42.67%		
Pupil Personnel Services	6100	0.00	454,699.91	347,182.17	76.35%		
Instructional Media Services	6200	0.00	0.00	0.00			
Instruction and Curriculum Development Services	6300	83,839.36	609,976.58	168,532.43	27.63%		
Instructional Staff Training Services	6400	0.00	759,342.22	219,384.51	28.89%		
Instruction Related Technology	6500	0.00	1,507,622.01	985,275.68	65.35%		
Board	7100	0.00	0.00	0.00			
General Administration	7200	622,615.35	768,355.25	123,699.75	16.10%		
School Administration	7300	0.00	825.00	0.00	0.00%		
Facilities Acquisition and Construction	7400	0.00	0.00	0.00			
Fiscal Services	7500	0.00	0.00	0.00			
Food Services	7600	0.00	0.00	0.00			
Central Services	7700	0.00	387,920.00	387,920.00	100.00%		
Pupil Transportation Services	7800	182,864.00	126,713.17	112,393.17	88.70%		
Operation of Plant	7900	0.00	1,559,862.45	954,931.60	61.22%		
Maintenance of Plant	8100	0.00	0.00	0.00			
Administrative Tech Services	8200	0.00	3,281,405.44	2,843,492.00	86.65%		
Community Services	9100	0.00	0.00	0.00			
Debt Service	9200	0.00	0.00	0.00			
Total Expenditures		17,384,482.90	25,614,136.90	13,036,596.98	50.90%		
Excess (Deficiency) of Revenues Over (Under) Expenditures		0.00	0.00	0.00			
OTHER FINANCING SOURCES (USES)							
Long-term Debt Proceeds, Sales of Capital Assets, & Loss Recoveries	3700	0.00	0.00	0.00			
Transfers In	3600	0.00	0.00	0.00			
Transfers Out	9700	0.00	0.00	0.00			
Total Other Financing Sources (Uses)		0.00	0.00	0.00			
Net Change in Fund Balances		0.00	0.00	0.00			
Fund Balances, Prior Year	2800	0.00	0.00	0.00			
Adjustment to Fund Balances	2891						
Fund Balances, Current Year	2700	0.00	0.00	0.00			

	Health Insurance						
The School District of Osceola County							
Revenue & Expenditures - Budget And Actual	Account	Budgeted	Amounts	Actual	Percentage of		
For the Fiscal Year through 02/28/2021	Number	Original	Current	Amounts	Current Budget		
REVENUE							
Federal Direct	3100	0.00	0.00	0.00			
Federal Through State	3200	0.00	0.00	0.00			
State Sources	3300	0.00	0.00	0.00			
Local Sources	3400	59,654,800.00	59,654,800.00	37,458,759.39	62.79%		
Total Revenues		59,654,800.00	59,654,800.00	37,458,759.39	62.79%		
EXPENDITURES							
Current:							
Instruction	5000	0.00	0.00	0.00			
Pupil Personnel Services	6100	0.00	0.00	0.00			
Instructional Media Services	6200	0.00	0.00	0.00			
Instruction and Curriculum Development Services	6300	0.00	0.00	0.00			
Instructional Staff Training Services	6400	0.00	0.00	0.00			
Instruction Related Technology	6500	0.00	0.00	0.00			
Board	7100	0.00	0.00	0.00			
General Administration	7200	0.00	0.00	0.00			
School Administration	7300	0.00	0.00	0.00			
Facilities Acquisition and Construction	7400	110,000.00	110,000.00	0.00			
Fiscal Services	7500	0.00	0.00	0.00			
Food Services	7600	0.00	0.00	0.00			
Central Services	7700	0.00	0.00	0.00			
Pupil Transportation Services	7800	0.00	0.00	0.00			
Operation of Plant	7900	0.00	0.00	0.00			
Maintenance of Plant	8100	0.00	0.00	0.00			
Administrative Tech Services	8200	0.00	0.00	0.00			
Community Services	9100	0.00	0.00	0.00			
Debt Service	9200	0.00	0.00	0.00			
Proprietary Expenses	9900	56,579,000.00	58,198,100.00	34,873,012.11	59.92%		
Total Expenditures		56,689,000.00	58,308,100.00	34,873,012.11	59.81%		
Excess (Deficiency) of Revenues Over (Under) Expenditures		2,965,800.00	1,346,700.00	2,585,747.28			
OTHER FINANCING SOURCES (USES)							
Long-term Debt Proceeds, Sales of Capital Assets, & Loss Recoveries	3700	0.00	0.00	0.00			
Transfers In	3600	0.00	0.00	0.00			
Transfers Out	9700	0.00	0.00	0.00			
Total Other Financing Sources (Uses)		0.00	0.00	0.00			
Change in Net Assets		2,965,800.00	1,346,700.00	2,585,747.28			
Net Assets, Prior Year	2800	10,250,945.32	10,250,945.32	10,250,945.32			
Adjustment to Net Assets	2891						
Net Assets, Current Year	2700	13,216,745.32	11,597,645.32	12,836,692.60			

	Casualty Loss						
The School District of Osceola County							
Revenue & Expenditures - Budget And Actual	Account	Budgeted	Amounts	Actual	Percentage of		
For the Fiscal Year through 02/28/2021	Number	Original	Current	Amounts	Current Budget		
REVENUE							
Federal Direct	3100	0.00	0.00	0.00			
Federal Through State	3200	0.00	0.00	0.00			
State Sources	3300	0.00	0.00	0.00			
Local Sources	3400	5,031,809.00	5,031,809.00	0.00	0.00%		
Total Revenues		5,031,809.00	5,031,809.00	0.00	0.00%		
EXPENDITURES							
Current:							
Instruction	5000	0.00	0.00	0.00			
Pupil Personnel Services	6100	0.00	0.00	0.00			
Instructional Media Services	6200	0.00	0.00	0.00			
Instruction and Curriculum Development Services	6300	0.00	0.00	0.00			
Instructional Staff Training Services	6400	0.00	0.00	0.00			
Instruction Related Technology	6500	0.00	0.00	0.00			
Board	7100	0.00	0.00	0.00			
General Administration	7200	0.00	0.00	0.00			
School Administration	7300	0.00	0.00	0.00			
Facilities Acquisition and Construction	7400	0.00	0.00	0.00			
Fiscal Services	7500	0.00	0.00	0.00			
Food Services	7600	0.00	0.00	0.00			
Central Services	7700	0.00	0.00	0.00			
Pupil Transportation Services	7800	0.00	0.00	0.00			
Operation of Plant	7900	0.00	0.00	0.00			
Maintenance of Plant	8100	0.00	0.00	0.00			
Administrative Tech Services	8200	0.00	0.00	0.00			
Community Services	9100	0.00	0.00	0.00			
Debt Service	9200	0.00	0.00	0.00			
Proprietary Expenses	9900	5,031,809.00	5,031,809.00	2,411,152.79	47.92%		
Total Expenditures		5,031,809.00	5,031,809.00	2,411,152.79	47.92%		
Excess (Deficiency) of Revenues Over (Under) Expenditures		0.00	0.00	(2,411,152.79)			
OTHER FINANCING SOURCES (USES)							
Long-term Debt Proceeds, Sales of Capital Assets, & Loss Recoveries	3700	0.00	0.00	0.00			
Transfers In	3600	0.00	0.00	0.00			
Transfers Out	9700	0.00	0.00	0.00			
Total Other Financing Sources (Uses)		0.00	0.00	0.00			
Change in Net Assets		0.00	0.00	(2,411,152.79)			
Net Assets, Prior Year	2800	3,688,394.26	3,688,394.26	3,688,394.26			
Adjustment to Net Assets	2891						
Net Assets, Current Year	2700	3,688,394.26	3,688,394.26	1,277,241.47			

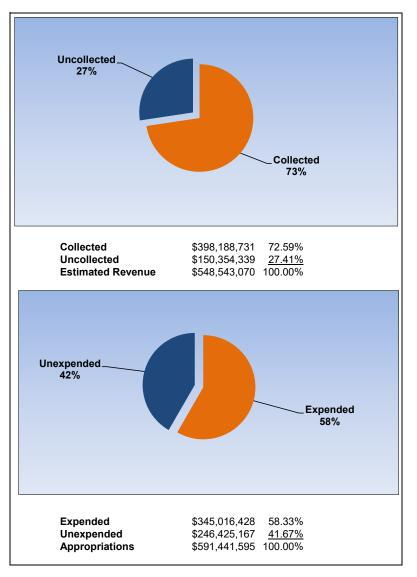
Investment Summary February 2021

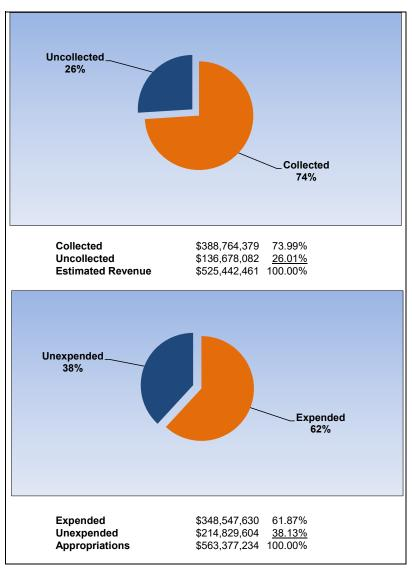
	Amour	Interest Rate	
Cash Equivalents:			
State Board of Administration (SBA) Florida Prime	\$ 122,861,992		0.15%
Florida PALM	\$ 73,698,404		0.10%
Money Market	\$ 217,089		1.18%
Total Cash Equivalents		\$ 196,777,485	
Investments:			
Sinking Fund (QSCB)	\$ 22,898,438		1.91%
Investment - Surplus	\$ 153,204,498		1.18%
Investment-FIT	\$ 105,603,328		0.38%
SBE Debt Service (CO&DS) Fund	\$ 56,002		1.01%
Total Investments		\$ 326,229,697	
Total/Average - Cash Equivalents and Investments		\$ 523,007,182	0.57%



General Fund

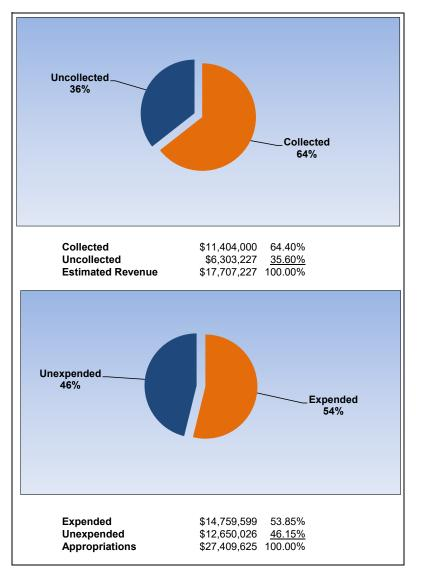
February 2021 February 2020

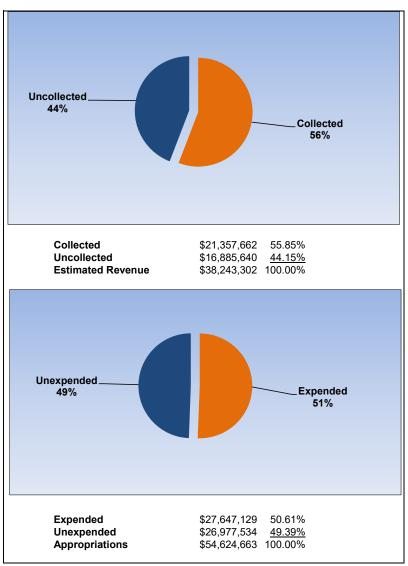




School Nutrition Services

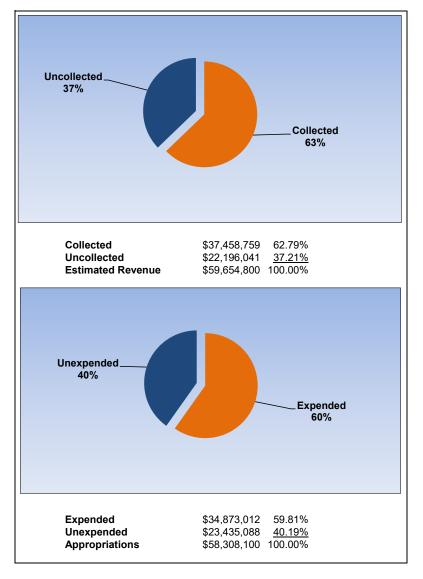
February 2021 February 2020

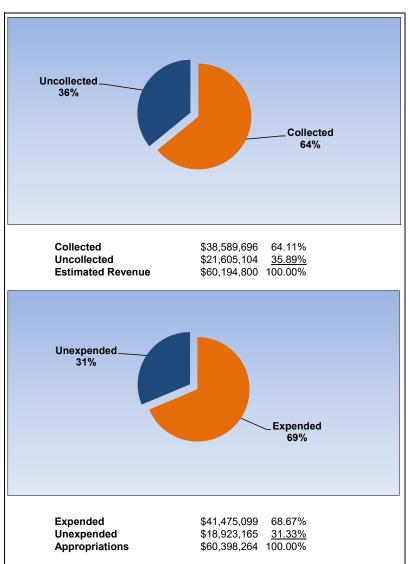




Health Insurance Fund

February 2021 February 2020





Property Casualty Loss Fund

February 2021 February 2020

